



Wood Stain (7)

Applies To: Half Full Drum Leg (SCTHFL), Panel Leg (SCTPL)



Cherry Storm on Maple



Cinnamon on Maple



Cocoa on Maple



Florence Walnut on Maple

MFC



Kensington Maple on
Maple

MMA



Monticello Maple on

Maple

MMT



River Cherry on Maple

Power Option (3)

Applies To: Half Full Drum Leg (SCTHFL), Panel Leg (SCTPL)







9' cord length

No module

Laminate Grade 1 (26)

Applies To: Half Full Drum Leg (SCTHFL), Panel Leg (SCTPL)




Laminate Grade 2 (9)

Applies To: Half Full Drum Leg (SCTHFL), Panel Leg (SCTPL)



Akira 8233-05 LAK



Black Alicante LBY



Black Hills Oak 8248-

79 LBH



Calcutta Marble 4925-

07

LCQ



Dering Forest 8226-79

LDF



Fawn Cypress 8208-16 LFQ



Ice Mist 5045-15

LIM



Valley Forge Elm 8231-

79

LVF



White River Forest

8227-79

LWR

Wood Stain for Edge (7)

Applies To: Half Full Drum Leg (SCTHFL), Panel Leg (SCTPL)



Cherry Storm on Maple MCX



Cinnamon on Maple MCN



Cocoa on Maple

MCA



Florence Walnut on

Maple MFC



Kensington Maple on

Maple

MMA



Monticello Maple on

Maple MMT




River Cherry on Maple

MRY

Laminate Grade 3 (8)


Applies To: Half Full Drum Leg (SCTHFL), Panel Leg (SCTPL)



Access Panel (2)

LRW

Applies To: Half Full Drum Leg (SCTHFL), Panel Leg (SCTPL)



Approvals for KI surface materials are subject to change. Please visit ki.com/surfacematerials to view the latest material approvals.

800.424.2432 INFO@KI.COM